

Nursing Informatics

Deep Dive

Integrating Quality, Safety and Education (QSEN) Strategies into Nursing Competences

Oct. 1-3, 2012 San Francisco • Marriott-Waterfront

Clinical Informatics: Evaluation, Selection,
Implementation, and Management of
Electronic Health Records

Marisa L Wilson DNSc MHSc RN-BC

Objectives



Objectives

- List the Relevant QSEN KSAs
- Describe the framework The Systems Development Life Cycle (SDLC)
- Describe the principle functions of the Interdisciplinary team in the phases of the SDLC
- Describe the various data gathering and analysis tools
- Determine the importance of optimization
- Critique the development of evaluation processes in the overall plan
- Explain the role of the maintenance task in the SDLC
- Generate potential evaluation activities within the SDLC







How are QSEN KSAs Related to the Topic?







QSEN – KSA Preface to Topic

The overall goal of QSEN is to meet the challenge of preparing future nurses who will have knowledge, skills, and attitudes to improve quality and safety in the healthcare systems in which they work

- Patient Centered Care
- Teamwork and Collaboration
- Evidence Based Practice
- Quality Improvement
- Safety
- Informatics







Some Relevant Pre Licensure KSAs from QSEN

- Integrate understanding of multiple dimensions of patient centered care.
- Examine commons barriers to active involvement of patients in their own healthcare.
- Describe own strengths, limitations, and values in functioning as a team member.
- Explain the importance of variation and measurement in assessing quality of care.
- Examine human factors and other basic safety design principles
- Describe processes used in understanding causes of error.
- Identify essential information that must be available in a common database to support care.
- Recognize the time, effort, and skill required for computers, databases, and other technologies to become reliable and effective tools for patient care.









Some Relevant Graduate KSAs from QSEN

- Analyze social, political, economic, and historic dimensions of patient care processes.
- Analyze strengths that empower patients or families in all aspects of the health care processes
- Analyze strategies that influence the ability to initiate and sustain effective partnerships.
- Demonstrate knowledge of health research methods and processes.
- Evaluate organizational cultures and structures that promote EBP.
- Appreciate the importance of data that allows one to estimate the quality of local care.
- Describe the benefits and limitations of selected safety enhancing technologies.
- Evaluate effective strategies to reduce reliance on memory.
- Contrast benefits and limitations of common information technology strategies.
- Describe and critique taxonomic and terminology systems in national efforts to enhance interoperability of information systems.









The Importance of Systems







What is a System?

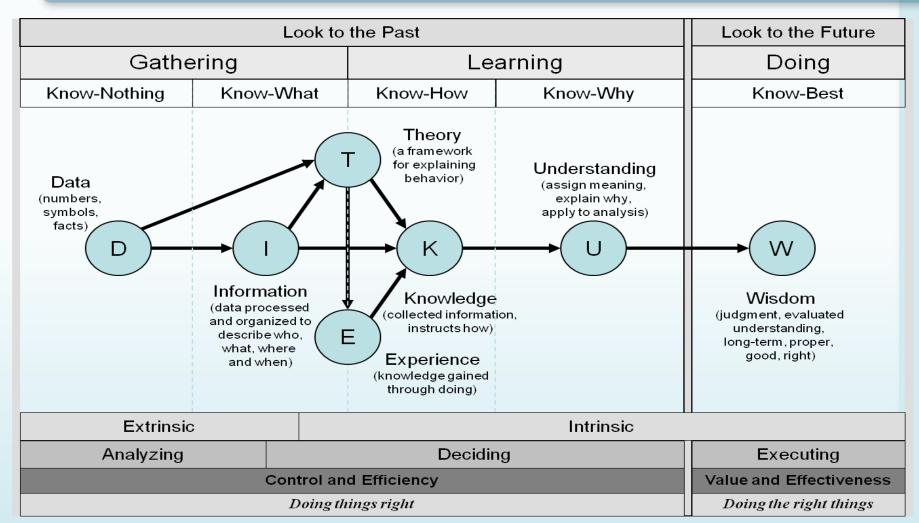
- System
 - Organized set of related components established to accomplish certain task
 - Natural or Planned
 - Open or Closed
 - Formal or Informal
- An Information System comprised of:
 - People
 - Processes
 - Policies
 - Procedure
- An Information Technology System is all of the above with the incorporation of computer and telecommunications technology







THE DIKW Model Underpinning of Informatics



Source: Systemswiki.org, 2012 (Public Domain)

QSEN

The Systems Development Life Cycle (SDLC) Simplified



QSEN

The Systems Development Life Cycle (SDLC)

Systems Development Life Cycle (SDLC) Life-Cycle Phases



Initiation





System Concept Development

Defines the scope or Begins when boundary of a sponsor the concepts. identifies Includes Systems a need or an Boundary opportunity. Document. Concept Cost Benefit Proposal Analysis, Risk is created Management

Planning

Develops a Project Management and other planning documents. Provides the basis for acquiring the resources needed to achieve a soulution.



Requirements Analysis

Analyses user needs and develops user requirements. Create a detailed Functional Requirements Document.



Design

Transforms detailed requirements into complete, detailed Systems Design Document Focuses on how to deliver the required functionality



Development

Converts a design into a complete information system Includes acquiring and installing systems environment; creating and testing databases preparing test case procedures; preparing test files, coding, compiling, refining programs; performing test readiness review and procurement

activities.



Integration and Test

Demonstrates that developed system conforms to requirements as specified in the Functional Requirements Document. Conducted by Quality Assurance staff and users. Produces Test Analysis Reports.



Implementation

Includes implementation preparation, implementation of the system into a production environment, and resolution of problems identified in the Integration and Test Phases



Operations & Maintenance

Describes tasks to operate and maintain information systems in a production environment. includes Post-Implementation and In-Process Reviews.



Disposition

Describes end-of-system activities, emphasis is given to proper preparation of data.

Source: Wikimedia Commons., 2012 (Public Domain)

Plan and

Feasibility Study.









Systems Analysis and Design What is it?

Systems analysis

Process of studying an existing system to determine how it works and how it does or does not meets user needs

Systems design

Process of developing a plan for an improved system, based upon the results of the systems analysis







Systems Analysis and Design Why do it?

- Impetus for change
 - Internal forces
 - Quality, Safety, Efficiency
 - External forces
 - Meaningful Use
 - CMS
 - Third Party Payors
- Authority for change
 - Executive Management
 - Authorizing bodies
 - Certifying bodies







Who leads this effort?







Who may lead these activities?

- A Systems Analyst
 - Should be a trained informatics employee who leads the analysis and design process
 - Should work collaboratively with clinical end users
 - Should function as an inter disciplinary change agent
 - Is optimally trained and experienced in the clinical area







Systems Analyst Functions

- Coordinates all work during SDLC
- Manages schedules
- Oversees system-related tasks
- Monitors the Project Management Tasks deadlines and issues
- Manages some team members
 - –Programmers
 - -Users
 - -Vendors
 - -Contractors









QSEN

Systems Analyst Functions

Expert Communicator

- Responsible for oral presentations
- Responsible for ensuring communications channels are active
- -Charged with creating detailed written documentation

Planning and design

- –Works with interdisciplinary team to plan and design new system
- -Should oversee evaluation efforts
- Involved from beginning of project through final implementation of the system







Systems Analyst Personal Qualities

- Should have an analytical mind
- Should be able to see the bigger organizational picture
- Must possess excellent communication skills
- Must posses self-discipline and be self-directed
- Organizational skills
- Must be creative
- Ability to work without tangible results immediately
- Ability to work within an interdisciplinary team
- Be aware of the power of politics
- Must be nimble

Note... there is no mention of technical skill









Who are the Interdisciplinary team members?







The Interdisciplinary team

Project Manager - person responsible for ensuring that the Project Team completes the project



- Manages team formation
- Manages the team's performance
- •Secure acceptance and approval of deliverables from the Project Sponsor and Stakeholders
- Oversees communication, including status reporting
- Monitors and manages risk,
- Escalates issues that cannot be resolved in the team,
- •Responsible for making sure the project is delivered in budget, on schedule, and within scope



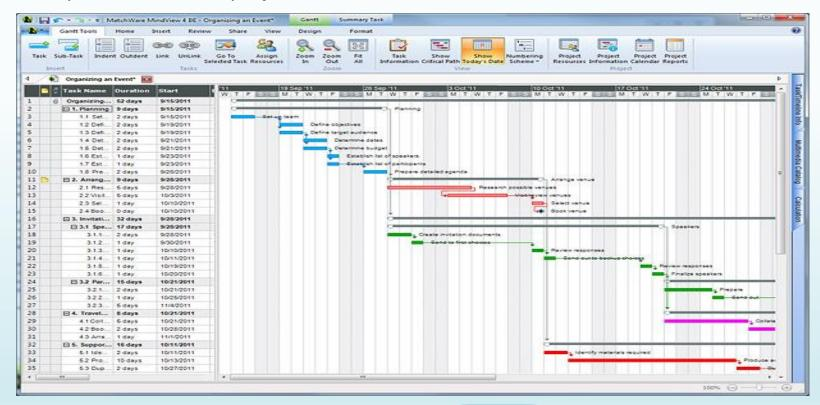






The Interdisciplinary Team – The Project Plan

A Gantt chart is a horizontal bar chart developed as a production control tool in 1917 by Henry L. Gantt, an American engineer and social scientist. This chart provides a graphical illustration of a schedule that helps to plan, coordinate, and track specific tasks in a project.









The Interdisciplinary Team

LAN Administrator

Network Architect

Database Administrator

Security Administrator

Desktop Administrator

Telecommunications Administrator

Hardware Manager

Biomed Administrator

Help Desk Administrator









The Interdisciplinary Team

The Clinical End User participates in:

- Defining the problem
- Developing the workflows "as is" and "to be"
- Business Process Redesign
- Crafting the requirements
- Developing clinical scenarios
- Testing prototypes
- Unit, Integration, and System Testing
- Redefining policy and procedure
- Developing evaluation methods
- Training and Super User Development
- On Going End User group input









The Planning Phase Tasks







Planning Concepts

- •What is the reason for planning?
- -The high failure rate of information systems implementations.
- -The significant way in which these implementations change what we do at a fundamental level.
- Levels of Planning
 - -Strategic
 - What do we expect to get from this system?
 - -Tactical
 - How are we going to do this process?







Planning Phase Tasks

Understand Mission, Vision of organization

Determine the problem

Describe the problem

Develop preliminary scope

Preliminary feasibility study

Technical

Schedule

Financial

Conduct a system survey

Understand management decisions

Produce a draft project plan

Being preliminary team development







Planning Phase – Defining the Problem

- Problem Definition
- Nature of the problem
 - Separate problem from symptoms of problem
- Scope of the project
 - –Budget and schedule
- Defining the objectives of the project
 - -What user thinks system should do
 - -What executive level thinks the system should do
 - -What stakeholders (internal and external) think the system should do









Planning Phase – The Preliminary Report

- Report Initial Findings to Executive Board
- -What are the recommendations?
- -Is this feasible?
- Technically
- Financially
- -May complete a SWOT Analysis (Strengths, Weaknesses, Opportunities, Threats)
- Resulting Management Decision
- -Drop the issue and do not go on
- -Fix a simple problem in the current information system
- -Authorize the analysis phase and a progression forward









The Analysis Phase Tasks







The Analysis Phase

- •Understand the existing system strengths and weaknesses
- Explore the human factors
- Consider the open and closed nature of the systems
- Gather data
- Analyze data
- Develop the workflow "as is" and "to be"
- Business Process Redesign
- Establish system requirements
 - Technical
 - Functional
- Develop Prototypes
- Create Use Cases









The Analysis Phase – Gathering Data

You will gather data in a number of ways:

- Written documents review
- Interviews
 - -Structured
 - -Unstructured
- Questionnaires
- Observation
 - -Visits by appointment
 - -Participant observation
- Sampling

Note: This is very important that this not focus on only the primary users.



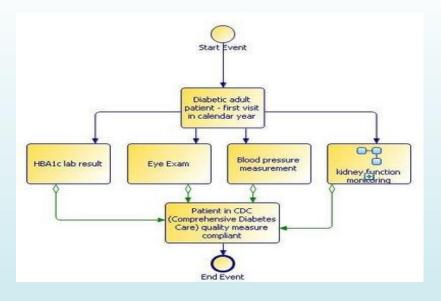






The Analysis Phase - Workflow

- Develop detailed "as is" and "to be" workflows
- Be mindful of business process redesign
- •Consider those impacted outside the of the immediately affected unit.
- Look at information communications structures
 - -Formal
 - -Informal









The Analysis Phase – Systems Requirements

Requirements must be:

- Actionable
- Measurable
- Testable
- Related to identified business needs or opportunities
- Defined to a level of detail sufficient for system design







The Analysis Phase – The Importance of Requirements

- •This is the detailed list of things the system must be able to do.
- •This is the detailed list of technical specifications that will allow the system to work in your environment.
- •The design of the system is based upon system requirements.
- Agreement upon requirements is needed before proceeding.
- •The Request for Proposal is built upon requirements.
- •The testing of potential products is crafted from requirements.
- •The Contract with a vendor is crafted based on requirements.







The Analysis Phase – The Importance of Requirements

The requirements must be:

- Correct must reflect what you need from the system
- Unambiguous concrete
- Complete covers all concerns
- Ranked absolutely "must have" versus "what you can live without"
- •Verifiable need to be able to test them.
- Modifiable must be able to be changed as requirements change
- •Traceable must be able to see how the functions happen through the system









The Analysis Phase - Some Tools Used

- Data flow diagrams (DFD)
- Hierarchical input process output (HIPO) diagrams
- Entity-relationship (E-R) diagrams
- Flowcharts
- Use Case Diagrams







Tools Used in the Analysis Phase

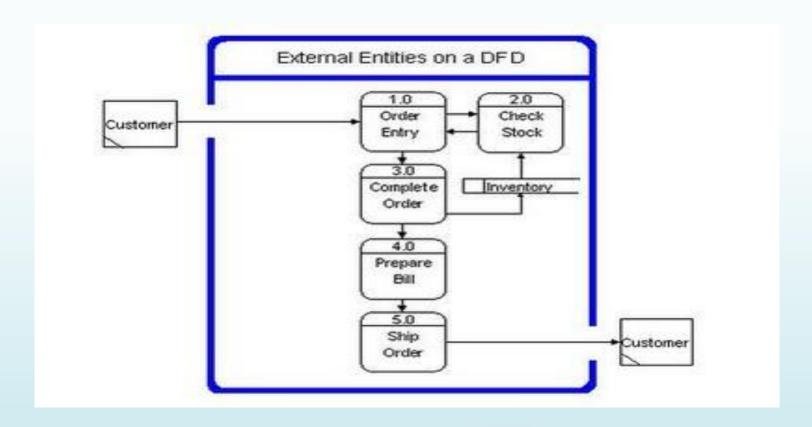






The Analysis Phase – Data Flow Diagrams

A data flow diagram (DFD) is a graphical representation of the "flow" of data through an information system.









The Analysis Phase – Use Case Diagrams

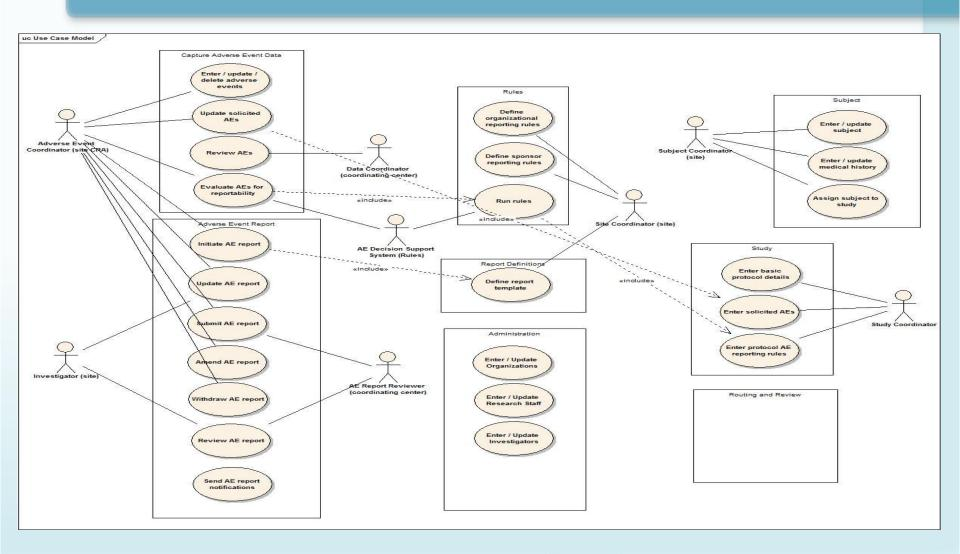
- Use Case Diagrams graphically depict:
- -The **actors** that the system you are describing interacts
 - -The **system** itself,
- -The **use cases**, or services, that the system knows how to perform,
- -The lines that represent **relationships** between these elements.







The Analysis Phase – A Use Case Diagram









The Analysis Phase – Go Live Planning

- •What strategies may be used for Go Live?
 - -Pilot
 - -Phased In Approach
 - -Big Bang Go Live
 - -Parallel Go Live
- What is the impact on resource allocation over time?
- •How does this impact the nursing workforce at the change over?







The Analysis Phase – System Selection

- Define selection criteria
- Review the requirements that each vendor can fulfill
- Schedule reviews and demonstrations with top vendors
- Develop detailed demonstration scenarios
- Agree on acceptable level of successful demonstrations of functions
- Conduct Site Visits
- Do internet reviews of products
- Review financial status of all vendors
- Review all findings and summarize
- Create recommendations for Executive Board







The Analysis Phase - Contracting

Requirements feed RFP Contract Sections -

- What functions must be present?
- What Interfaces are needed?
- What about database conversions
- What Training/Support is provided or needed?
- What reports are needed? Custom reports?
- Databases
- What terminology needs to be embedded?
- What about decision support?









The Design Phase Tasks



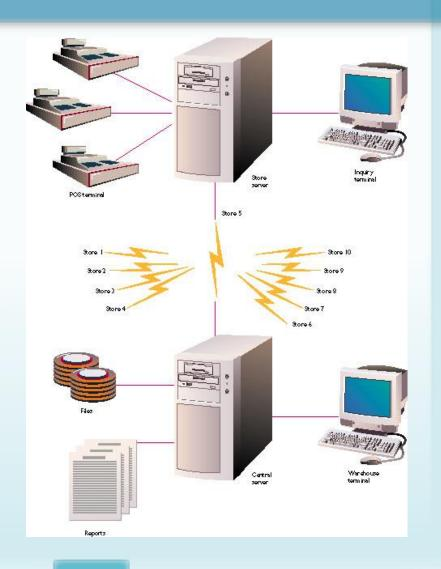




The Design Phase – The Preliminary Design

Major system aspects to be designed:

- Centralized or distributed
- Online or batch processing
- Input/Output devices
 - Printers
 - PCs, WOWs, Handhelds
- How will input be captured in locations?
- Necessary reports









The Design Phase – Even with vendor software

- Vendor Software
 - -Meet at least 75% of requirements?
 - -Change business procedures for part or all of remainder?
 - -Customize for part of all of remainder?
- Create an overall plan for the finalization of the design
- •Offer alternatives that meet requirements when the system cannot meet a need
- •Explain differences between requirement and what the system can do.
- Evaluate costs









The Design Phase - Prototyping

- Build a prototype for end user demonstrations
 - Limited working system with a subset of functions
 - Does not need true functionality
- Output looks like anticipated system output
- Working model that can be modified and fine-tuned
- Best for small-scale systems
- Can be used for preliminary evaluations
- Consider testing against human factors variables
- May want to consider simulation testing







The Design Phase – Detailed Design Processes

- Determine Output requirements
 - Medium (electronic, paper?)
 - Reports (pushed, pulled, custom?)
 - Queries
- Develop Input requirements
 - -Keyboard, voice etc
- Input data controls
 - Validation
 - Character type, size, mandatory data elements
- Describe all files and databases needed
- Develop systems controls and backup
 - Security (Authorization and Access)
- Determine downtime processes
- Consider disaster recovery









The Implementation Phase







The Implementation Phase

- Converting to the new system (Big Bang, Phased?)
- Training
 - -Face to Face
 - -On Line
 - -Super User
 - -Train the Trainer
- Equipment conversion (Stage the new, remove the old)
- System conversion
- Auditing of system processing
 - Are all functions being used?
- Evaluation
- Maintenance









The Implementation Phase - Training

- Training development begins during testing
- User's manual to be developed
- Policies and Procedures need to be adjusted
- Training Scenarios to be built
- Adult Learning methods need to be considered
- Hands-on training opportunities needed
- Training consideration
 - Training Space
 - Training Equipment
 - Data and application should replicate production
 - User's schedules need to be considered for training









Evaluation







The Implementation Phase – Evaluation

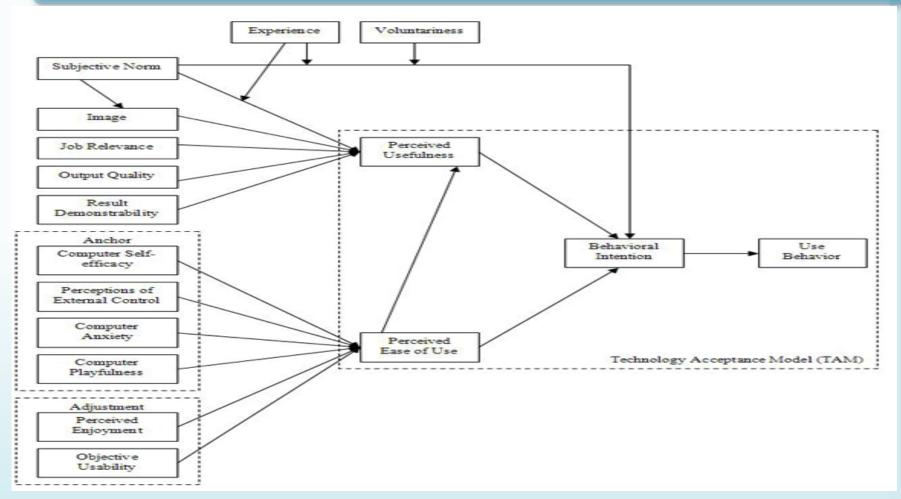
- •Is the system working as needed?
- •What are the impacts on workflow?
- Does the system meets the original requirements
- •What are the benefits to date?
- Has the project met the budget
- •What improvements have been made in outcome, efficiency, workflow?







The Implementation Phase - Theories to Consider in Evaluation



Technology Acceptance Model - Venkatesh







The Implementation Phase – Theories and Models to Consider in Evaluation

Unintended Consequences of HIT Implementation:

- More/New work for clinicians
- Workflow issues
- Never ending systems demands
- Paper persistence
- Changes in communication patters
- Emotions
- New kinds of errors
- Changes in power structure
- Overdependence on technology

Campbell, Sittig, Ash, Guappone, Dykstra, 2006









Evaluation – Critical Success Factors

- Product Quality of Product
- Process Efficiency and Effectiveness
- Standards Comply with standards
- Societal Meets needs end users and customers







A Word About *Optimization*

After the Go Live, then what?

Build on the successes and correct the failures with:

- Business Optimization
- Workflow Optimization
- Documentation Optimization
- •IT Infrastructure Optimization
- Team Optimization







Maintenance and Support







The Maintenance and Support Phase

A system requires on going user interaction and support

- What are the change control processes?
- How are issues and upgrades communicated?
- How does Training and Support occur for new functions...new users?
- Is there a users group?

The Maintenance and Support Phase

- •How do users report problems and bugs?
- •Where does a user get on going supplies?
- •How is the system backed up and how does this control downtime?
- •How will upgrades be handled?
 - Does this require an entire new SDLC?
- •What is the Disaster Plan and have your practiced it?







Resources:

Agency for Healthcare Research and Quality – Workflow Assessment Tool Kit	http://healthit.ahrq.gov/portal/server.pt/community/health_it_tools_and_resources/919/workflow_assessment_for_health_it_toolkit/2786_5_
Agency for Healthcare Research and Quality – A Guide for Human Factors Design	http://healthit.ahrq.gov/portal/server.pt/community/health_it_tools_an_d_resources/919/consumer_health_it_human_factors_design_guide/28_267
Agency for Healthcare Research and Quality – Health IT Evaluation Toolkit	http://healthit.ahrq.gov/portal/server.pt/community/health_it_tools_and_resources/919/health_it_evaluation_toolkit/27872
Agency for Healthcare Research and Quality – Health IT Survey Compendium	http://healthit.ahrq.gov/portal/server.pt/community/health_it_tools_and_resources/919/health_it_survey_compendium/27874
Health IT Curriculum Components	http://www.onc-ntdc.org/
HRSA – Selecting a Health IT System	http://www.hrsa.gov/healthit/toolbox/index.html#HealthITDueDiligence SelectingaHealthITSystem
HRSA – Workflow Analysis During EHR Implementation	http://www.hrsa.gov/healthit/toolbox/index.html#HealthITDueDiligence SelectingaHealthITSystem





